

Summary

- Pure Alpha Investment Strategy risk factor market neutral strategy in the global stock market
- Assets in the portfolio: stocks, bonds, ETFs
- Number of positions: from 20 to 50
- Target yield: 15%+ in USD
- Target volatility: 10%
- Long-short positions, up to 2x leverage
- Minimum investment: \$250k
- Investment term: starting from 1 year
- Alphatek commission:
 - Management fee 1.5% per annum
 - Success fee: 25% of income above 5% p.a.
- Advantages of the strategy:
 - The system is a long-term investment strategy based on fundamental asset parameters in contrast to short-term speculative trading.
 - It allows you to get 15-20% return in USD with very moderate risk (10% volatility whereas market volatility is 20%) regardless of the market conditions
 - Diversification due to low correlation to financial market indices





Pure Alpha – Risk factor strategy

Pure Alpha is an investment strategy in the global stock market based on a risk factor approach. The idea of this approach is that the properties of an asset can be broken down into subcomponents - risk factors, the totality of which provides the final characteristic of the asset.

For example, The risk-yield of corporate bonds can be divided into several risk factors: interest rates and the issuer's credit risk. Interest rates, in turn, can also be divided into duration and inflation, which are the basic risk factors for government bonds without credit risk. Risk factors can be divided into three broad categories within their inherent risks and returns (risk premium):

- 1. Traditional. For example, market equity beta premium (stock index returns, depending on many macro-indicators). Positive risk premium exists in the long run and in the equilibrium state of the market. These factors do not contradict modern portfolio theory or the theory of market efficiency.
- 2. Alternative Beta (Smart Beta). Based on various forms of market inefficiency: due to irrational behavior of investors, restrictions on the investment policy of institutional investors and other barriers. The risk premium can be both positive and negative. It has a cyclical nature.
- 3. Idiosyncratic. These factors contain unique asset characteristics.

Thus, asset return may be decomposed into the following components. :

Asset risk-return = traditional equity beta + alternative beta + idiosyncratic alpha + stochastic component

The proposed strategy called Pure Alpha includes the second and the third component. Factor values in this strategy are processed in a dynamic way unlike beta components which are processed in a static way. Pure Alpha is market neutral and generates income in any state of the stock market.




How Pure Alpha portfolio is composed: Ranking

The first step in creating a strategy is to build a ranking. Rank is the sum of weighted risk factors: Sentiment, Value, Quality, Momentum, Volatility, Size. Each factor is calculated based on financial information from S&P Capital IQ database. For example, The Sentiment factor includes a number of parameters such as:

- EPS Estimates (analysts' estimates of the profitability of the company and the change in this indicator over time)
- Estimates Deviation (standard deviation of these estimates)
- · Surprise (the excess of actual indicators over forecast).

Each block has from 5 to 30 different parameters. Below is a complete set of parameters with weights.





Factor Outperformance

Each factor presented in the strategy has a positive risk premium and in the long run beats a stock-weighted index (S&P 500 e.g.)

But more importantly, each factor has zero correlation to each other, which allows them to be effectively combined in the ranking to improve the result of the final portfolio.

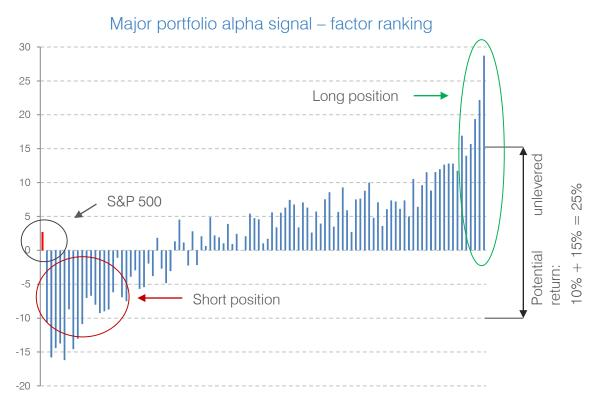
Factors performance on US equity universe vs S&P500 ETF - SPY (dividends reinvested). 1999 -1H2016 period.





Ranking performance

Below is a profitability graph of American stocks portfolios depending on the value of the ranking from 0 to 100 When creating a market-neutral portfolio stocks with a high rating value are bought long and stocks with a low rating value are sold short. In the long term 15% -25% annual yield is achieved with 10-15% portfolio volatility.



Composite alternative beta ranking launched on USA equity universe which comprises 3500 investable shares with minimum daily liquidity of \$500K, no over the counter stocks, dividends reinvested. Sample period 31 Dec 1998 – 30 June 2016



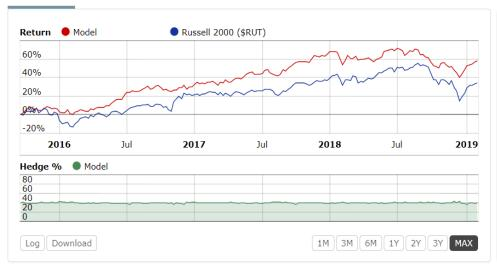
Additional filters and rules

The second step in creating a portfolio is a set of filters and other rules for buying and selling securities in a portfolio, such as:

Asset universe – stock base to create a portfolio (exchanges, indices, custom sets)

- 1. Ranking values for buying and selling
- 2. Limitations on liquidity, capitalization, sectors
- 3. Restrictions on cross-correlating securities in a portfolio
- 4. Portfolio rebalancing frequency
- 5. Purchase algorithms (Market on open/closing, VWAP etc.)
- 6. A number of other rules in accordance with the specifics of a given portfolio. (hedging, weight distribution, number of positions etc.)

The yield of the Small Cap portfolio since its launch in September 2015 is 60%



	Model	Russell 2000 (\$RUT)
Max Drawdown	-19.05%	-27.22%
Standard Deviation	10.24%	16.80%
Sharpe Ratio	1.23	0.57
Sortino Ratio	1.70	0.76
Correlation with Russell 2000 (\$RUT)	0.69	_
Beta	0.42	_
Alpha (annualized)	8.88%	_



Algorithm performance on individual stock

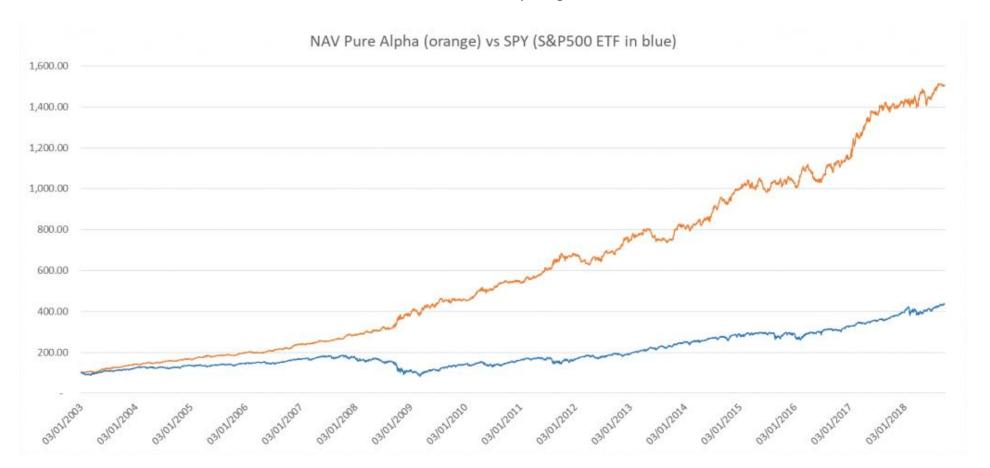
Below is an example of how an algorithm works on an individual security. As can be seen from the graph, our algorithms significantly improve the risk/return of an individual asset, and most importantly, the market beta close to zero allows you to combine non-correlated signals according to individual security characteristics into a single portfolio of strategies.





Performance of Pure Alpha portfolio

Pure Alpha portfolios show performance of up to 2x Sharpe ratio (market index averages 0.7x Sharp). For the investor, that means 15-20% return with 10% volatility, regardless of the conditions in the stock market.





Investment terms

Standard Pure Alpha Portfolio		
Description	Pure Alpha is a strategy of investing in the global stock market based on the risk factor dynamic approach	
Currency	USD	
Exposure to risk factors	Smart beta + interest rate risk + system alpha	
Asset class	Shares in the global stock marketUS government bonds	
Target rate of return	15%+ (excluding asset management fees)	
Target risk level	10% portfolio volatility (maximum drawdown ~15%)	
Leverage in use	Up to 5x	
Use of short sales	Yes	
Number of assets in the portfolio	From 20 to 50 individual tickers including ETFs	
The minimum capital level of the investor	From \$250k	
Liquidity	Depends on the capital amount. Positions up to \$1M can be closed within 3 business days.	
Management Fee	 Management fee 1.5% per annum Success fee: 25% of profit above 5% p.a. of the investor 	
Investment Term	From 1 year (Early complete liquidation of all positions within a few days and withdrawal of funds from the account is possible. The remainder of the annual commission will be withheld in this case).	
Strategy benefits	 The system is a long-term investment strategy in contrast to short-term speculative trading. Rebalancing of the portfolio occurs once a week. It allows you to get 15-20% return in USD with very moderate risk (10% volatility whereas market volatility is 20%) regardless of the market conditions. Diversification due to low correlation to financial market indices 	



Action Plan

Action plan for a potential investor is the following:

- You should contact us by phone, email or meet at the office.
- Based on the discussion results, we draw up an investment profile of a potential client and make a report with recommendations on the composition of strategies for the investment portfolio.
- This is followed by opening a client's account and making a deposit within Interactive Brokers (the largest international discount broker) https://www.interactivebrokers.com
- You sign an investment portfolio management contract with us.
- You tie your account to our IB advisory account. The funds remain within your account under our management
 without possibility of unauthorized access or withdrawal of funds from our side. This ensures absolute safety of your
 funds, as well as full automatization of all the investment processes.
- As a result, you see your account balance online from any device. Detailed reports with the results of investment and the calculation of management fees are provided quarterly by us.



About the company

Alphatek Advisors is an alternative investment platform. Our team is represented by professionals and entrepreneurs with 12 years of experience in the field of business creation and development, asset management and building complex IT systems.

We offer wealthy investors (HNWI) a wide range of investment strategies and opportunities in both the global financial market and the direct investment market with a range of targeted returns ranging from 5% to 25% per annum (depending on asset classes, currency and risk level).

The proposed investment strategies, such as Smart Beta, Pure Alpha, P2P loan portfolio are based on years of research and advanced development of our team, have a long track record and outstanding risk-return characteristics are presented for the first time in the Russian market for retail customers.

In the area of direct investment in existing business or new projects, investors are invited to participate in the GP / LP capital structure (General / Limited Partner) as LP partners with the ability to receive priority on the distribution of profits from the project. We participate as a General Partner and provide operational management of the project, as well as invest our own capital in the amount of 5-20% of assets, which guarantees compliance with the interests of the management team and investors.

The company also provides services in the field of investment consulting, structuring investments, optimizing taxation, obtaining investment citizenship and a residence permit.

For the owners of the existing business or entrepreneurs with greenfield projects, we provide services for operational management, attracting GP-LP capital, selling a business or assets.





